

Asset Returns report Q2 2021

Clear and Independent Institutional Investment Analysis

We provide institutional investors, including pension funds, insurance companies and consultants, with data and analysis to assess, research and report on their investments.

We are committed to fostering and nurturing strong, productive relationships across the institutional investment sector and are continually innovating new solutions to meet the industry's complex needs.

We enable institutional investors, including pension funds, insurance companies and consultants, to conduct rigorous, evidence-based assessments of more than 5,000 investment products offered by over 700 asset managers.

Additionally, our software solutions enable insurance companies to produce consistent accounting, regulatory and audit-ready reports.

To discuss your requirements

+44 (0)20 3327 5600 info@camradata.com

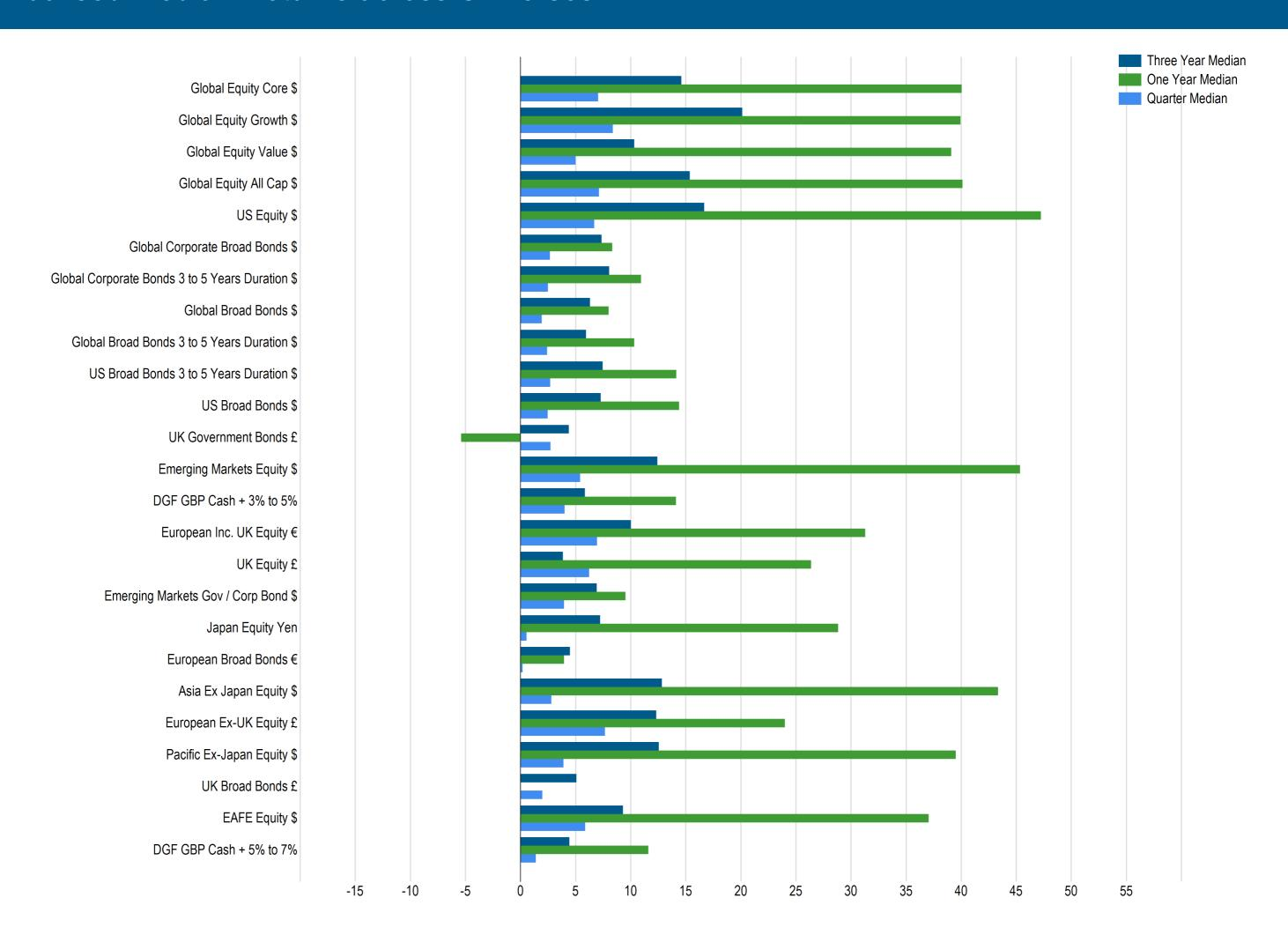
Find us at camradata.com

Join us on LinkedIn

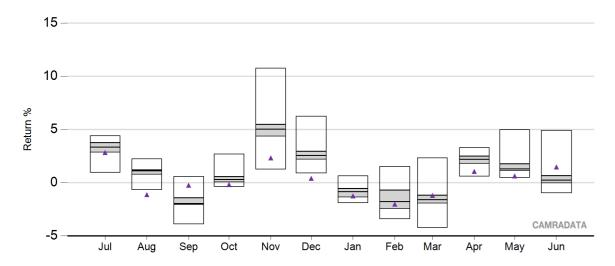
Follow us on Twitter @camradata

The CAMRADATA Asset Returns report is based on fund data in CAMRADATA Live as at 30 Jun 2021.

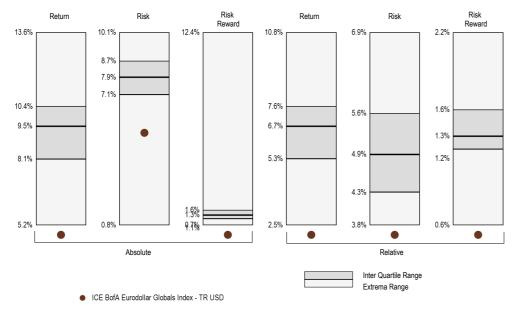
Annualised Median Returns across Universes





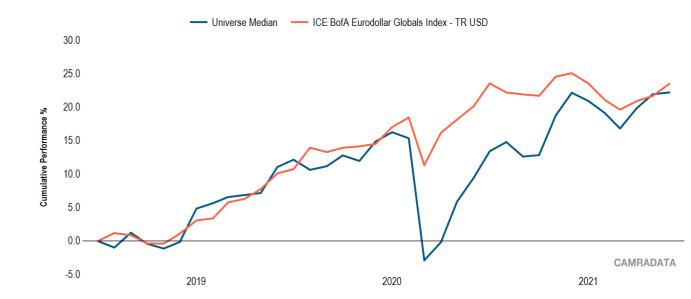


One Year Peer Group

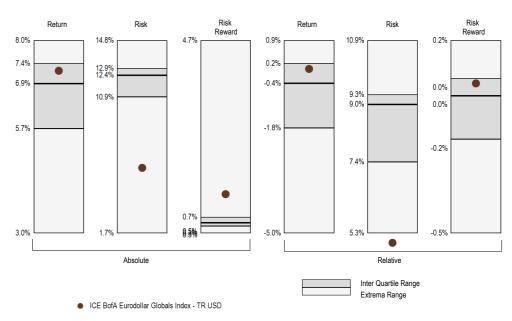


CAMRADATA

Three Year Cumulative Returns - Universe v Market



Three Year Peer Group

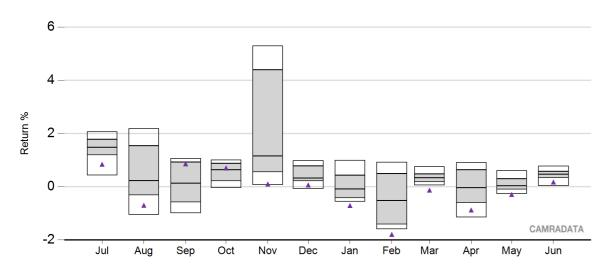


^{*} Number of products that have at least 12 months track record at 30 Jun 2021

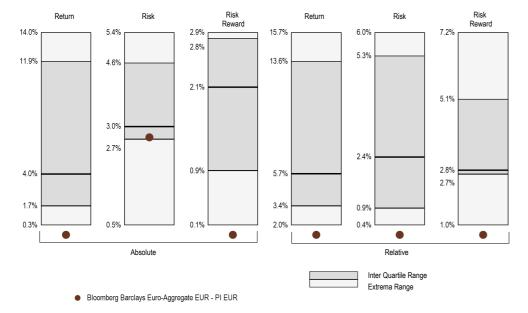
European Broad Bonds €

One Year Monthly Returns



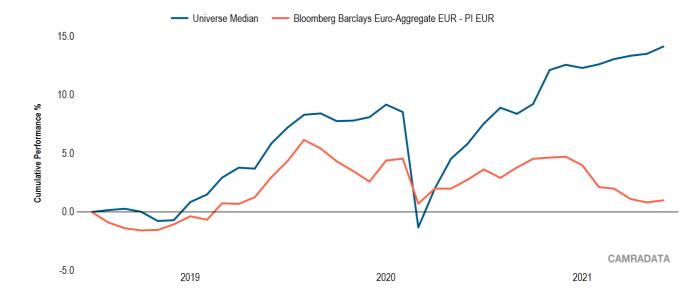


One Year Peer Group

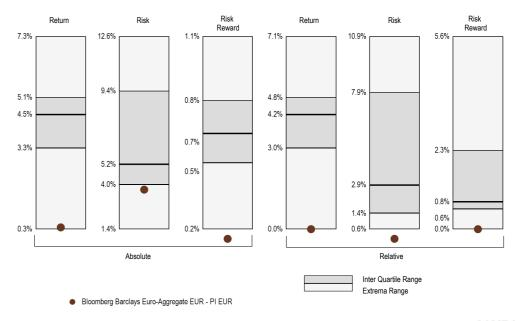


CAMRADATA

Three Year Cumulative Returns - Universe v Market

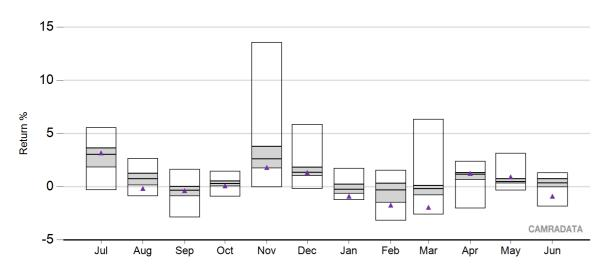


Three Year Peer Group

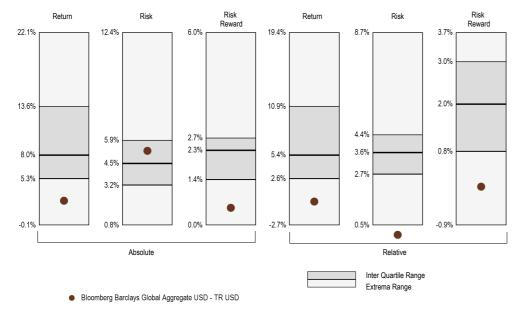


^{*} Number of products that have at least 12 months track record at 30 Jun 2021

▲ Bloomberg Barclays Global Aggregate USD - TR USD

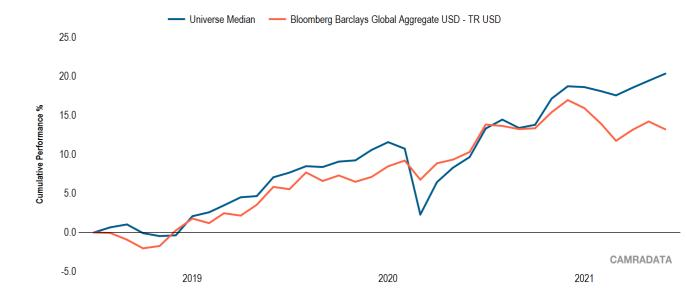


One Year Peer Group

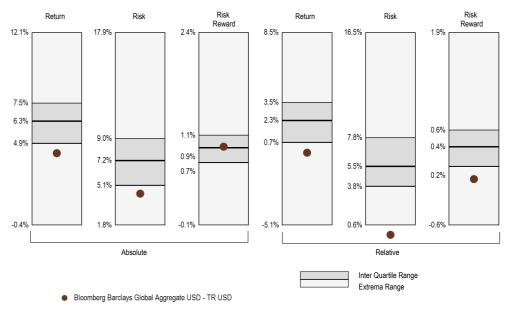


CAMRADATA

Three Year Cumulative Returns - Universe v Market

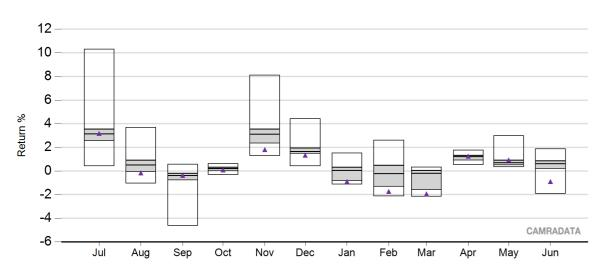


Three Year Peer Group

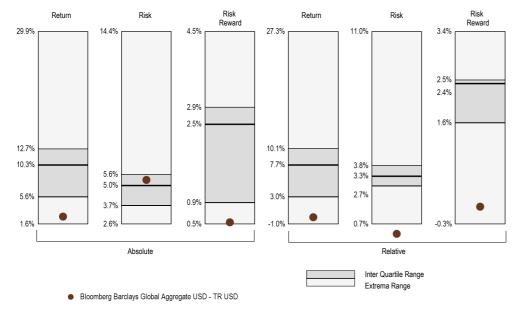


^{*} Number of products that have at least 12 months track record at 30 Jun 2021

▲ Bloomberg Barclays Global Aggregate USD - TR USD

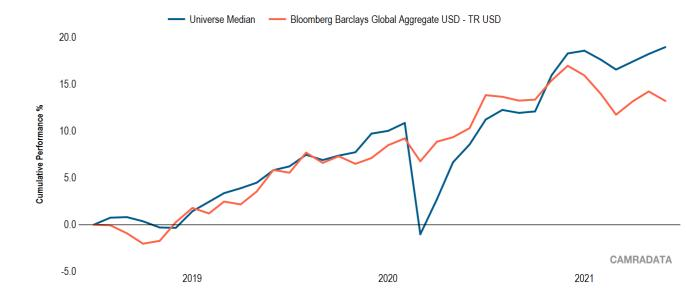


One Year Peer Group

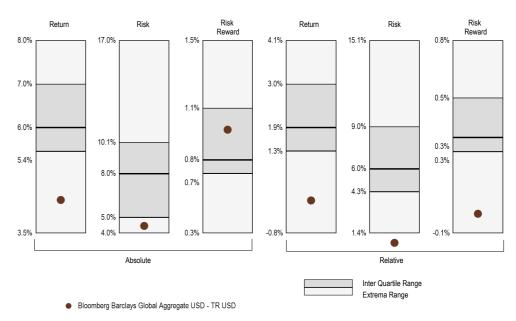


CAMRADATA

Three Year Cumulative Returns - Universe v Market

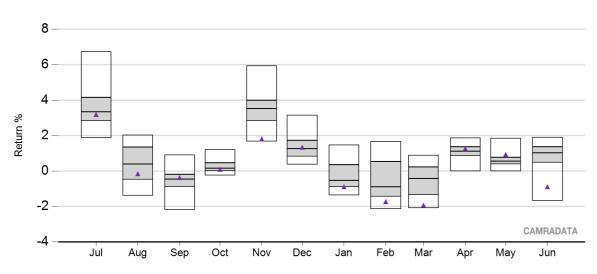


Three Year Peer Group

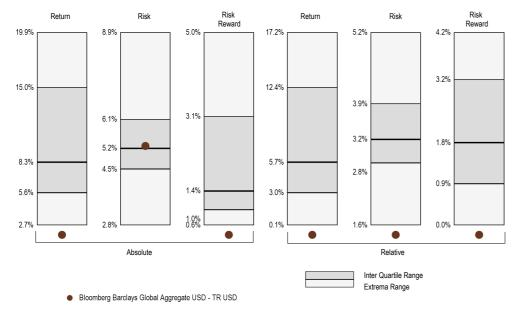


^{*} Number of products that have at least 12 months track record at 30 Jun 2021

▲ Bloomberg Barclays Global Aggregate USD - TR USD

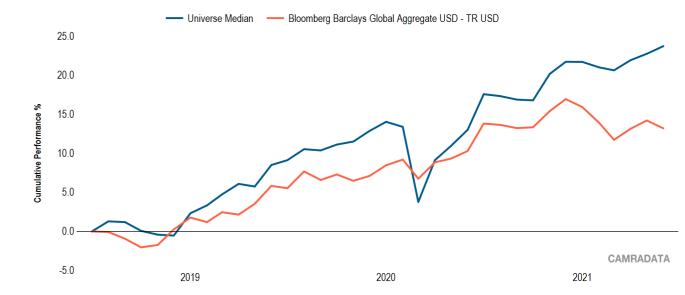


One Year Peer Group

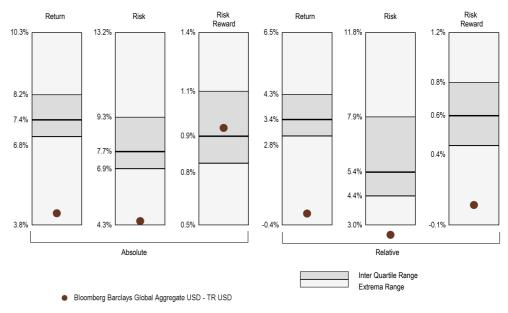


CAMRADATA

Three Year Cumulative Returns - Universe v Market

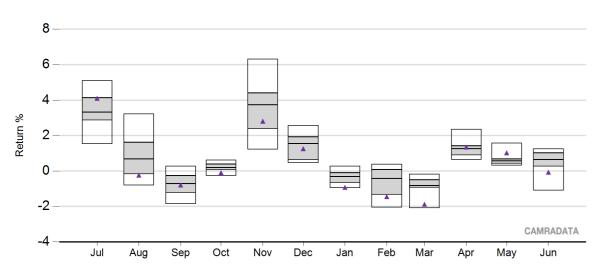


Three Year Peer Group

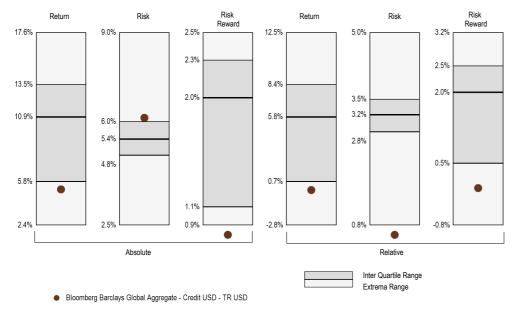


^{*} Number of products that have at least 12 months track record at 30 Jun 2021

▲ Bloomberg Barclays Global Aggregate - Credit USD - TR USD

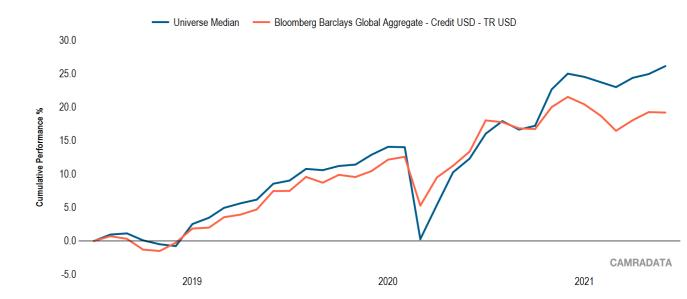


One Year Peer Group

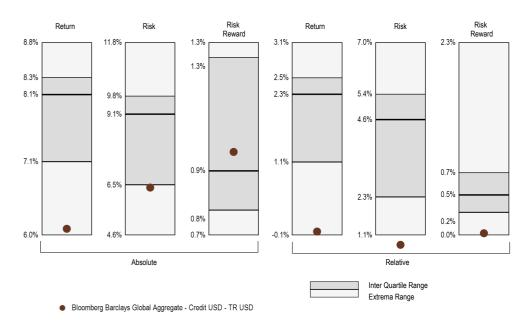


CAMRADATA

Three Year Cumulative Returns - Universe v Market

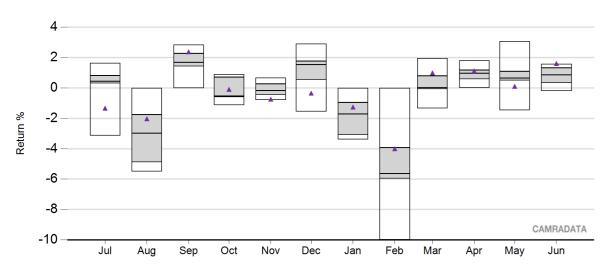


Three Year Peer Group

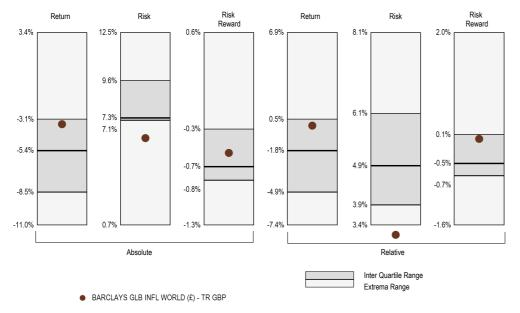


^{*} Number of products that have at least 12 months track record at 30 Jun 2021



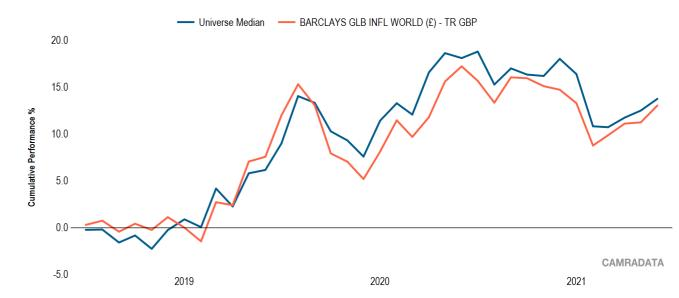


One Year Peer Group

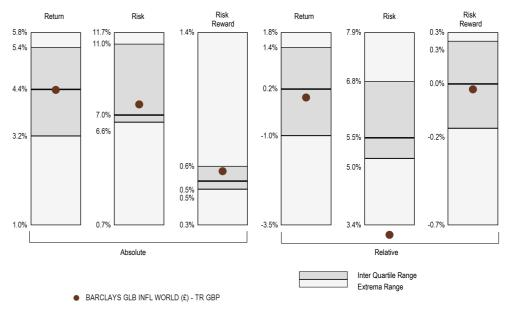


CAMRADATA

Three Year Cumulative Returns - Universe v Market

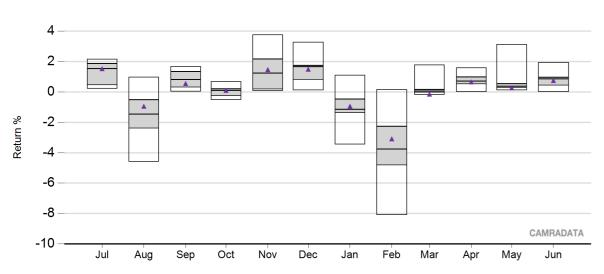


Three Year Peer Group

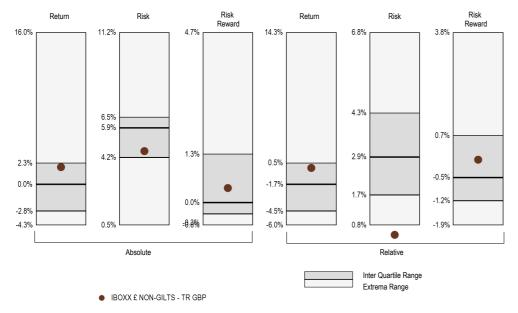


^{*} Number of products that have at least 12 months track record at 30 Jun 2021

▲ IBOXX £ NON-GILTS - TR GBP



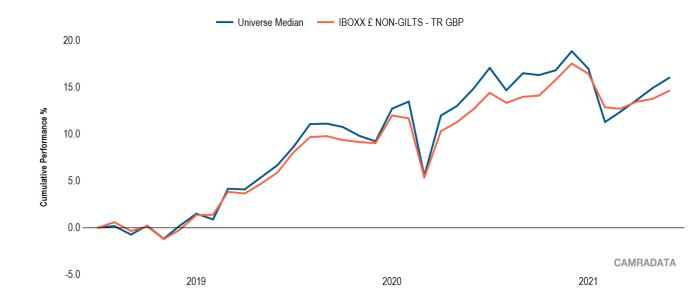
One Year Peer Group



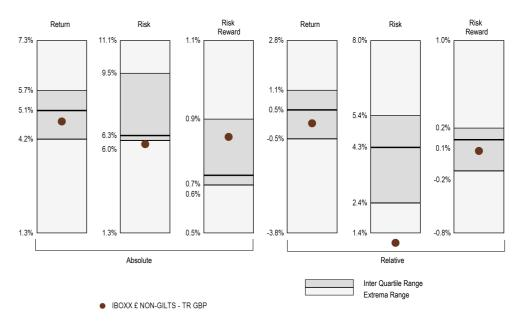
CAMRADATA

* Number of products that have at least 12 months track record at 30 Jun 2021

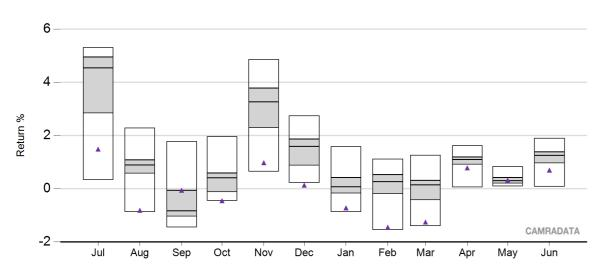
Three Year Cumulative Returns - Universe v Market



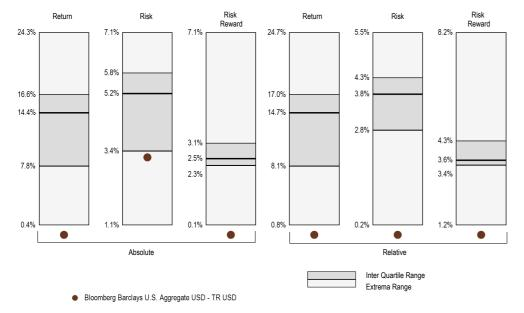
Three Year Peer Group



▲ Bloomberg Barclays U.S. Aggregate USD - TR USD

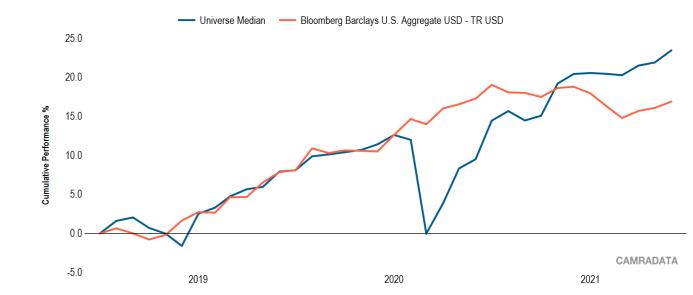


One Year Peer Group

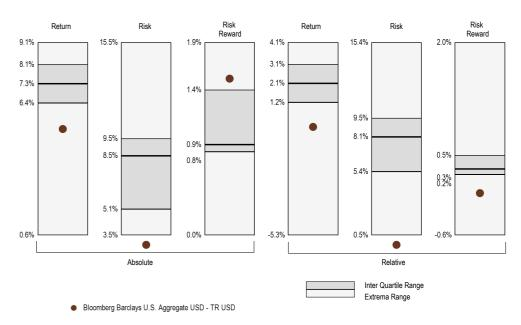


CAMRADATA

Three Year Cumulative Returns - Universe v Market

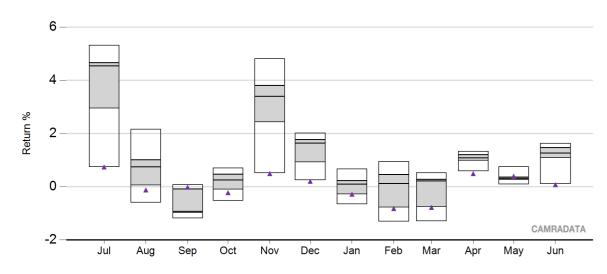


Three Year Peer Group

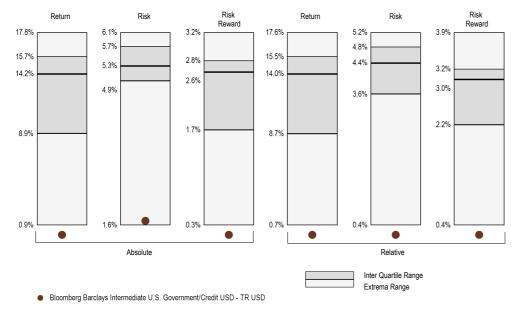


^{*} Number of products that have at least 12 months track record at 30 Jun 2021

▲ Bloomberg Barclays Intermediate U.S. Government/Credit USD - TR USD

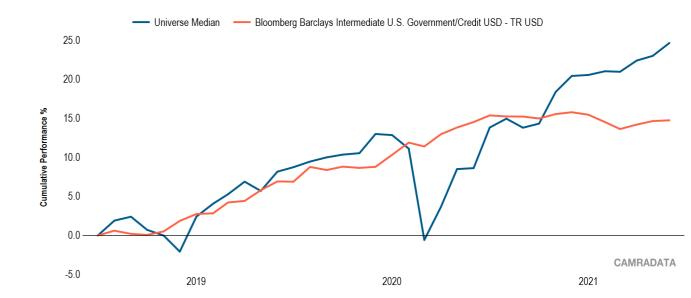


One Year Peer Group

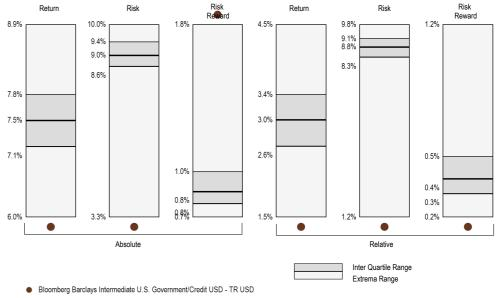


CAMRADATA

Three Year Cumulative Returns - Universe v Market

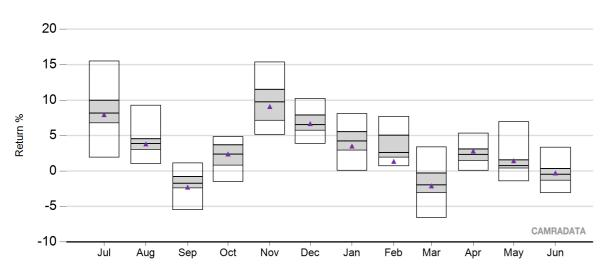


Three Year Peer Group

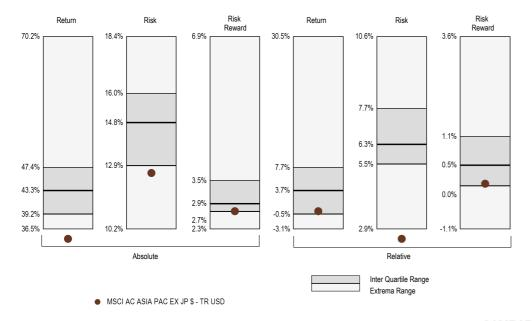


^{*} Number of products that have at least 12 months track record at 30 Jun 2021

▲ MSCI AC ASIA PAC EX JP \$ - TR USD

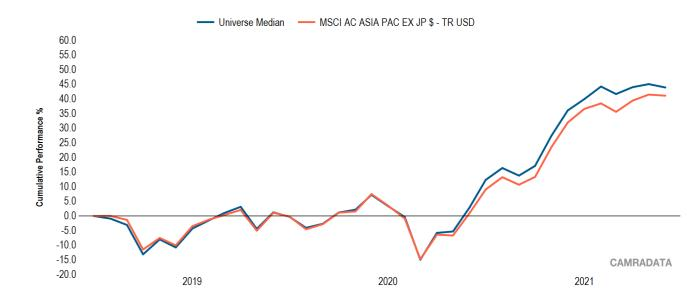


One Year Peer Group

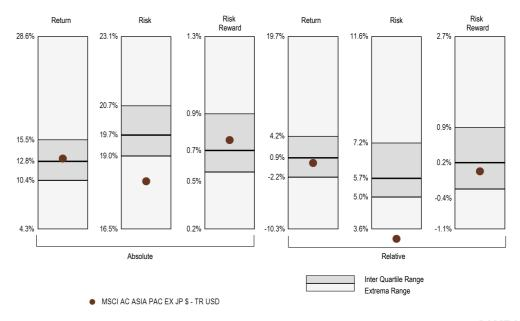


CAMRADATA

Three Year Cumulative Returns - Universe v Market



Three Year Peer Group

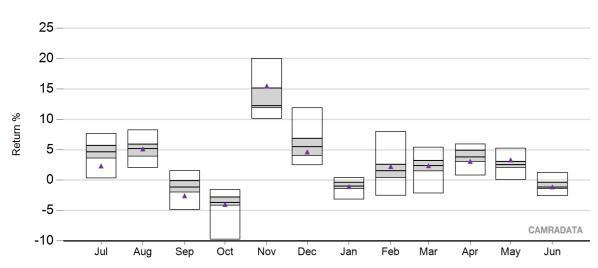


CAMRADATA

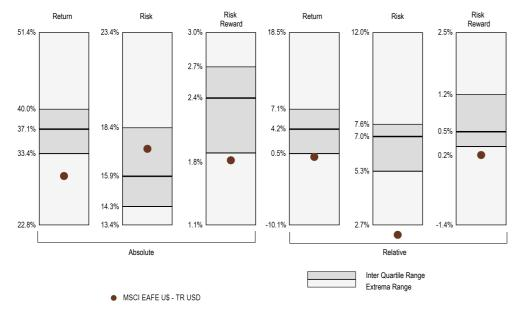
Copyright MSCI 2021.

^{*} Number of products that have at least 12 months track record at 30 Jun 2021



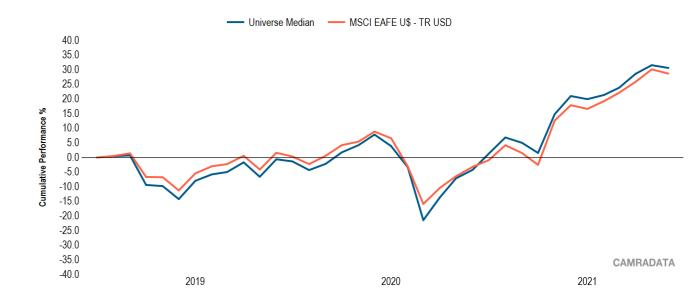


One Year Peer Group

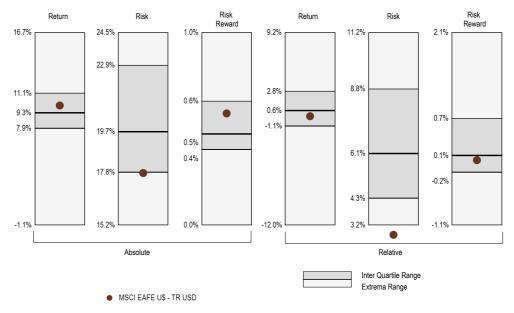


CAMRADATA

Three Year Cumulative Returns - Universe v Market



Three Year Peer Group



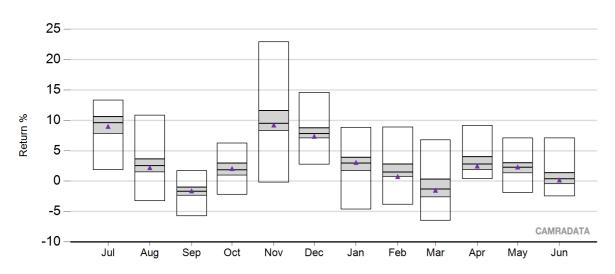
CAMRADATA

Copyright MSCI 2021.

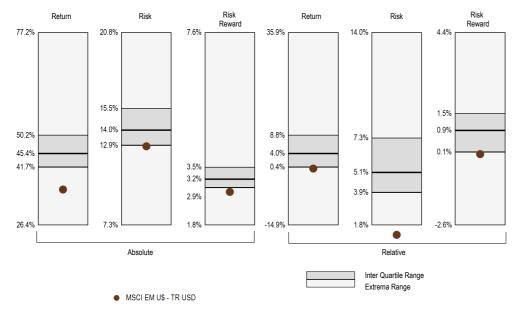
All Rights Reserved. Without prior written permission of MSCI, this information and any other MSCI intellectual property may only be used for your internal use, may not be reproduced or redisseminated in any form and may not be used to create any financial instruments or products or any indices. This information is provided on an 'as is' basis, and the user of this information assumes the entire risk of any use made of this information. Neither MSCI nor any third party involved in or related to the computing or compiling of the data makes any express or implied warranties, representations or guarantees concerning the MSCI index-related data, and in no event will SCI or any third party have any liability for any direct, indirect, special, punitive, consequential or any other damages (including lost profits) relating to any use of this information.

^{*} Number of products that have at least 12 months track record at 30 Jun 2021



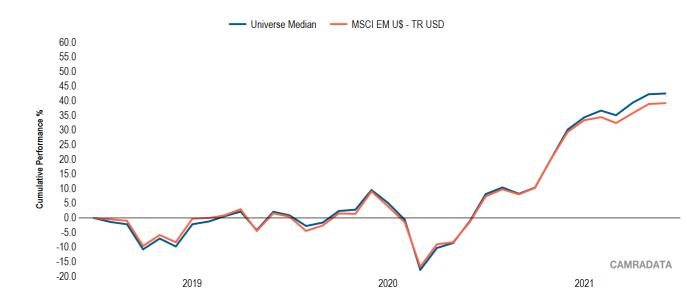


One Year Peer Group

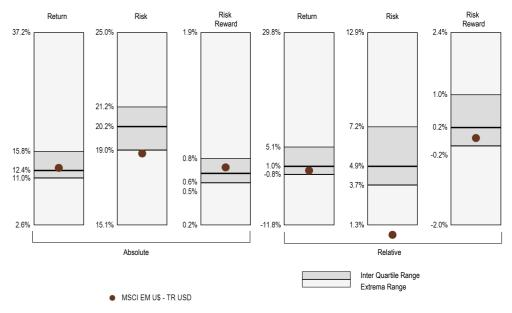


CAMRADATA

Three Year Cumulative Returns - Universe v Market



Three Year Peer Group

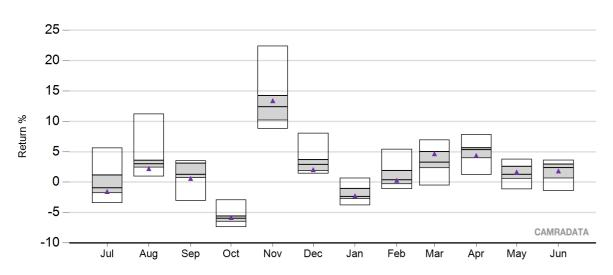


CAMRADATA

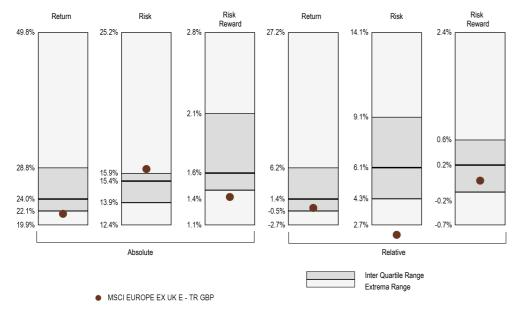
Copyright MSCI 2021

^{*} Number of products that have at least 12 months track record at 30 Jun 2021

▲ MSCI EUROPE EX UK E - TR GBP

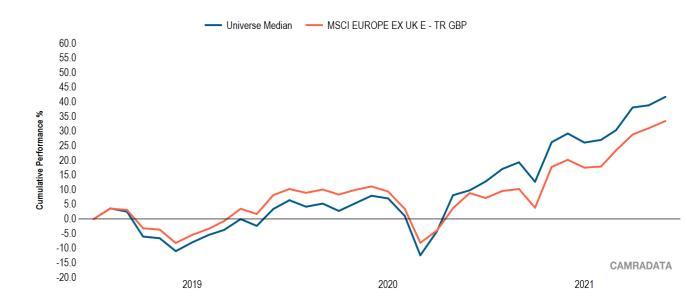


One Year Peer Group

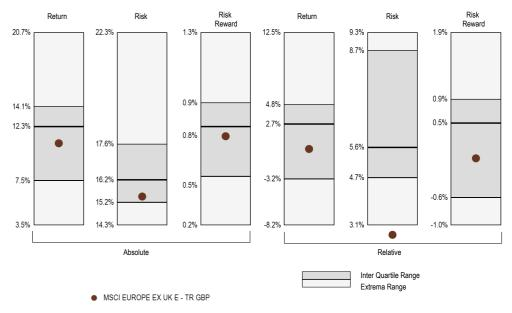


CAMRADATA

Three Year Cumulative Returns - Universe v Market



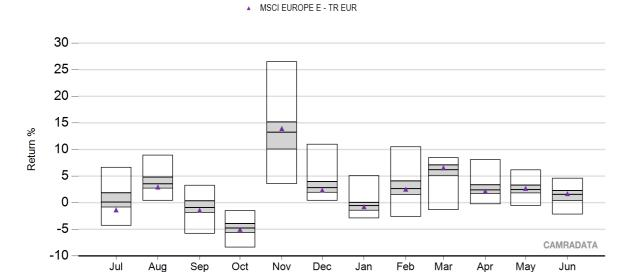
Three Year Peer Group



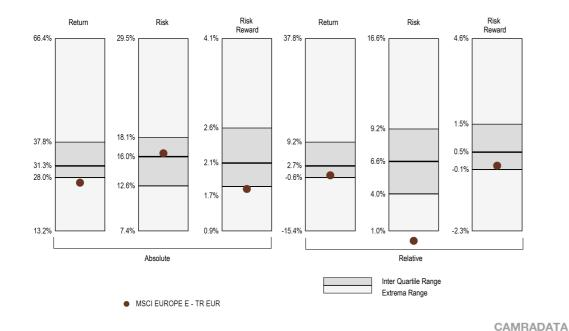
CAMRADATA

Copyright MSCI 2021

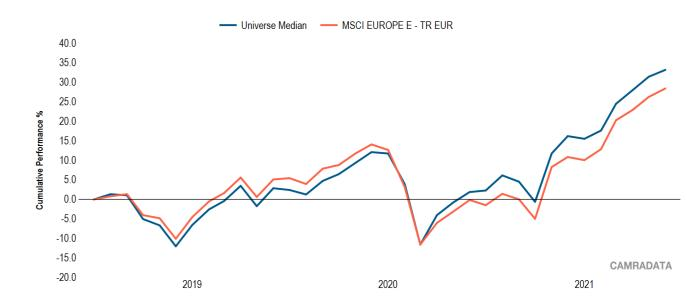
^{*} Number of products that have at least 12 months track record at 30 Jun 2021



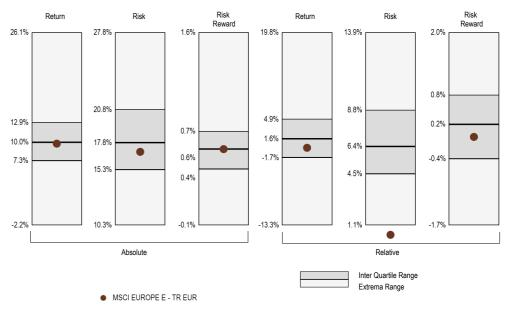
One Year Peer Group



Three Year Cumulative Returns - Universe v Market



Three Year Peer Group

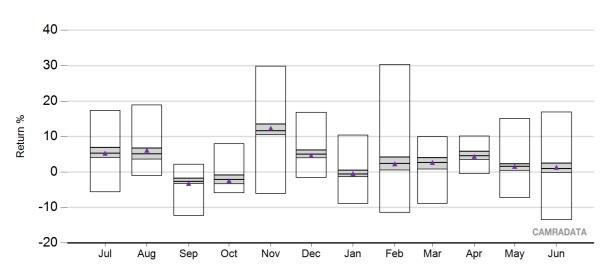


CAMRADATA

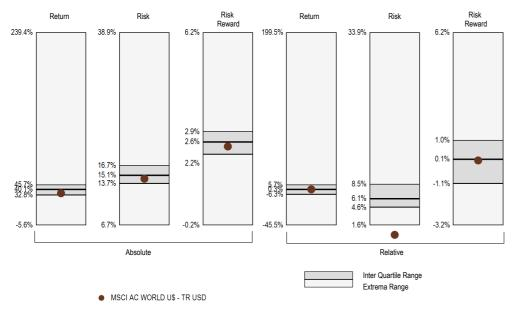
Copyright MSCI 2021

^{*} Number of products that have at least 12 months track record at 30 Jun 2021

▲ MSCI AC WORLD U\$ - TR USD

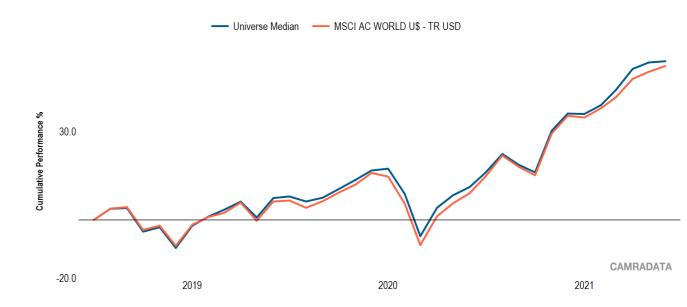


One Year Peer Group

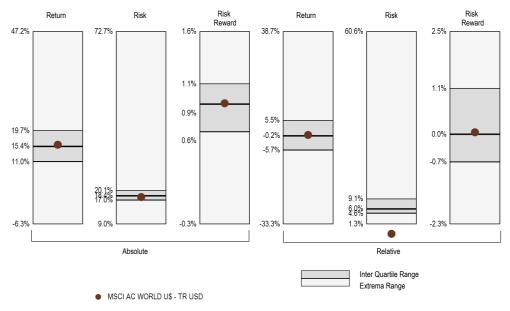


CAMRADATA

Three Year Cumulative Returns - Universe v Market



Three Year Peer Group



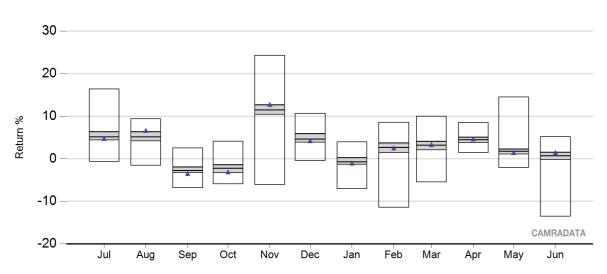
CAMRADATA

Copyright MSCI 2021

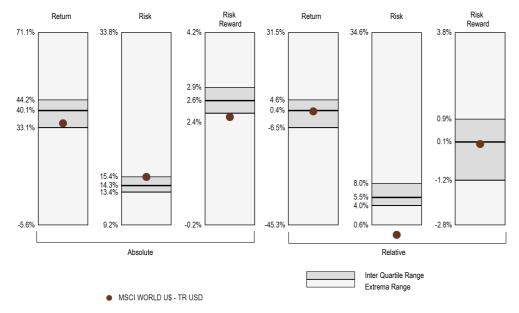
All Rights Reserved. Without prior written permission of MSCI, this information and any other MSCI intellectual property may only be used for your internal use, may not be reproduced or redisseminated in any form and may not be used to create any financial instruments or products or any indices. This information is provided on an 'as is' basis, and the user of this information assumes the entire risk of any use made of this information. Neither MSCI nor any third party involved in or related to the computing or compiling of the data makes any express or implied warranties, representations or guarantees concerning the MSCI index-related data, and in no event will SCI or any third party have any liability for any direct, indirect, special, punitive, consequential or any other damages (including lost profits) relating to any use of this information.

^{*} Number of products that have at least 12 months track record at 30 Jun 2021



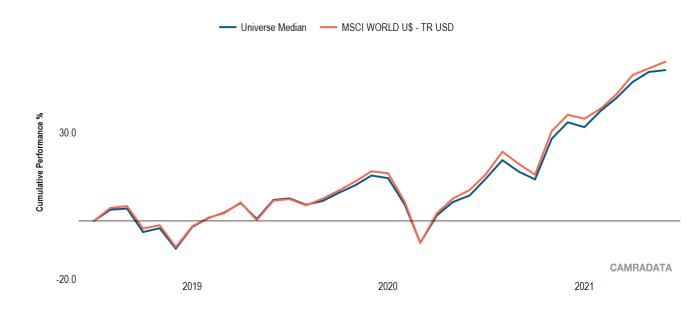


One Year Peer Group

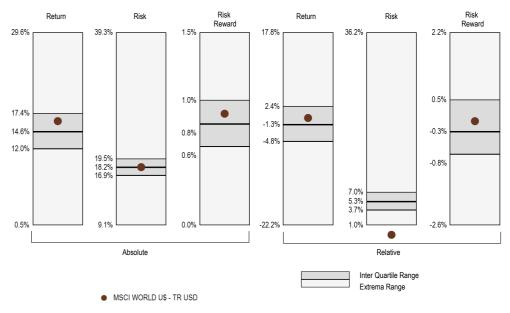


CAMRADATA

Three Year Cumulative Returns - Universe v Market



Three Year Peer Group



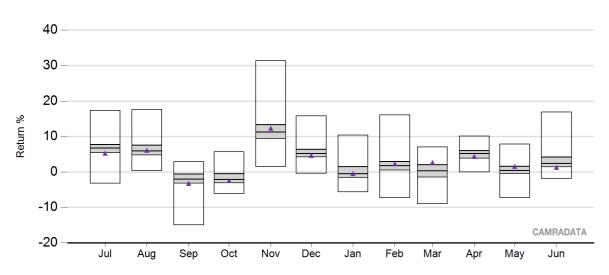
CAMRADATA

Copyright MSCI 2021

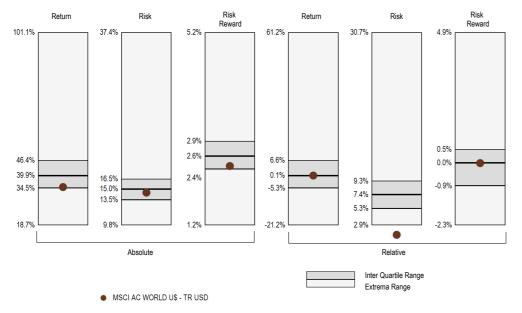
All Rights Reserved. Without prior written permission of MSCI, this information and any other MSCI intellectual property may only be used for your internal use, may not be reproduced or redisseminated in any form and may not be used to create any financial instruments or products or any indices. This information is provided on an 'as is' basis, and the user of this information assumes the entire risk of any use made of this information. Neither MSCI nor any third party involved in or related to the computing or compiling of the data makes any express or implied warranties, representations or guarantees concerning the MSCI index-related data, and in no event will SCI or any third party have any liability for any direct, indirect, special, punitive, consequential or any other damages (including lost profits) relating to any use of this information.

^{*} Number of products that have at least 12 months track record at 30 Jun 2021

▲ MSCI AC WORLD U\$ - TR USD

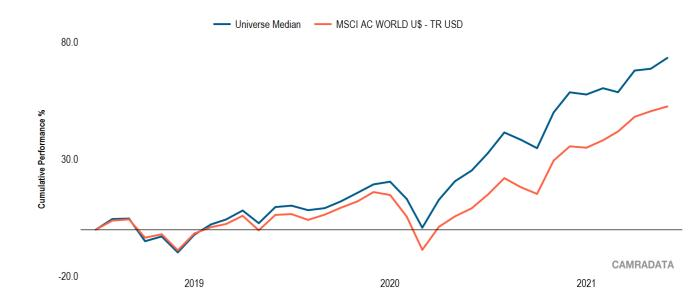


One Year Peer Group

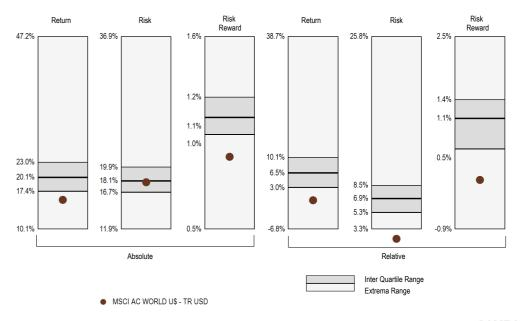


CAMRADATA

Three Year Cumulative Returns - Universe v Market



Three Year Peer Group

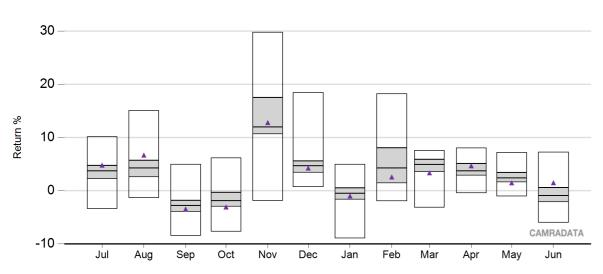


CAMRADATA

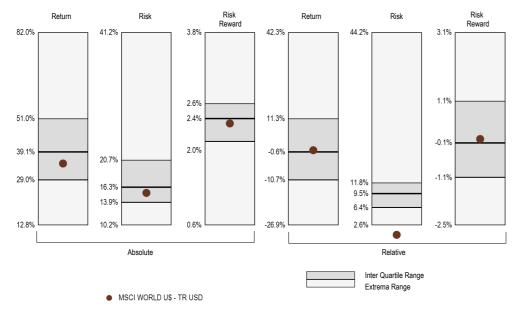
Copyright MSCI 2021.

^{*} Number of products that have at least 12 months track record at 30 Jun 2021

▲ MSCI WORLD U\$ - TR USD

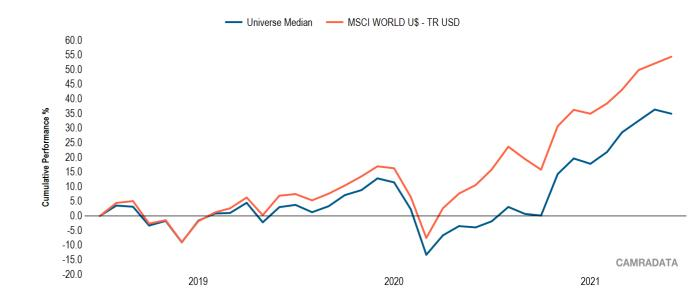


One Year Peer Group

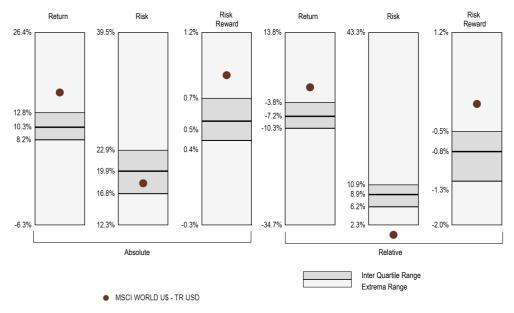


CAMRADATA

Three Year Cumulative Returns - Universe v Market



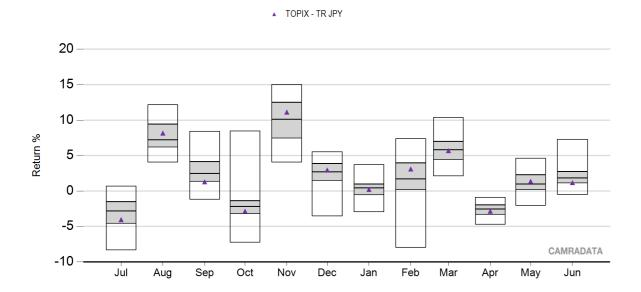
Three Year Peer Group



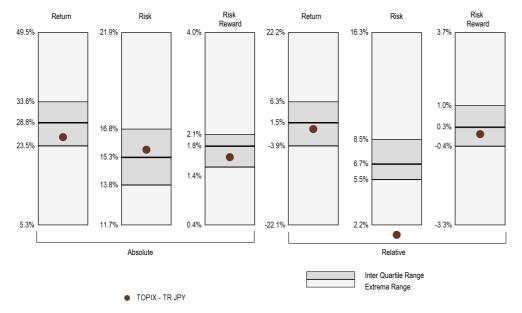
CAMRADATA

Copyright MSCI 2021.

^{*} Number of products that have at least 12 months track record at 30 Jun 2021



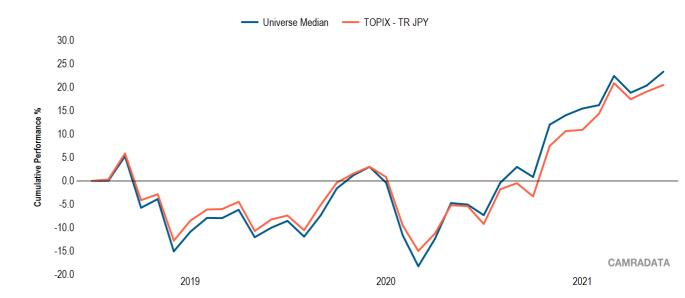
One Year Peer Group



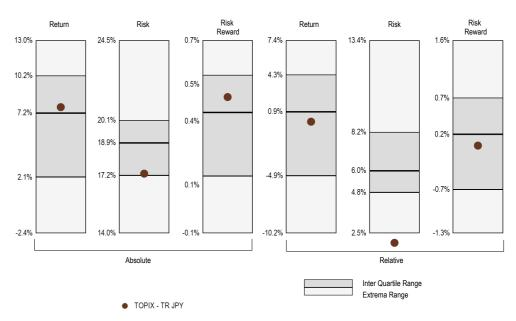
CAMRADATA

* Number of products that have at least 12 months track record at 30 Jun 2021

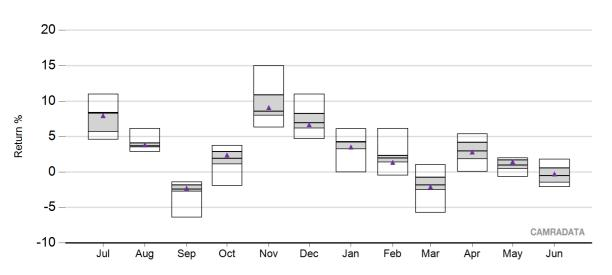
Three Year Cumulative Returns - Universe v Market



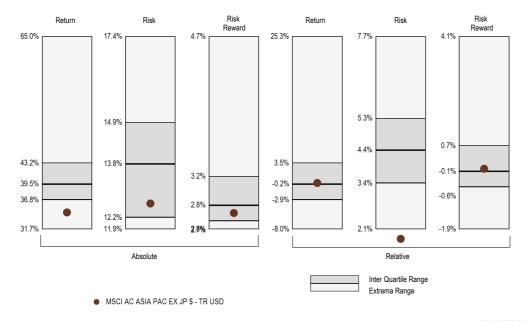
Three Year Peer Group



▲ MSCI AC ASIA PAC EX JP \$ - TR USD

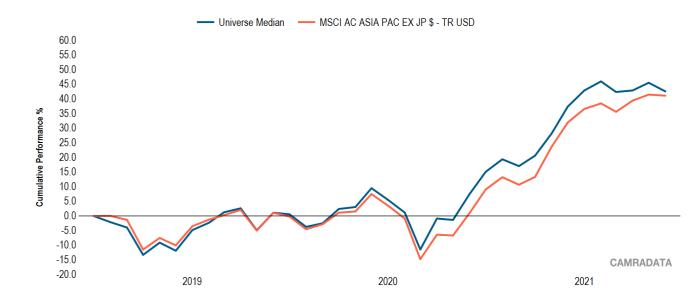


One Year Peer Group

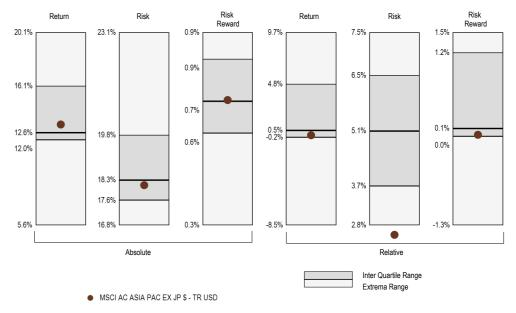


CAMRADATA

Three Year Cumulative Returns - Universe v Market



Three Year Peer Group



CAMRADATA

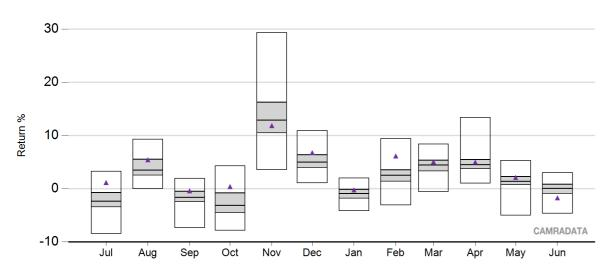
Copyright MSCI 2021

^{*} Number of products that have at least 12 months track record at 30 Jun 2021

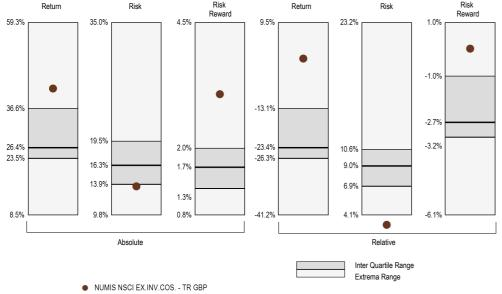
Universe Size: 102 products*

One Year Monthly Returns



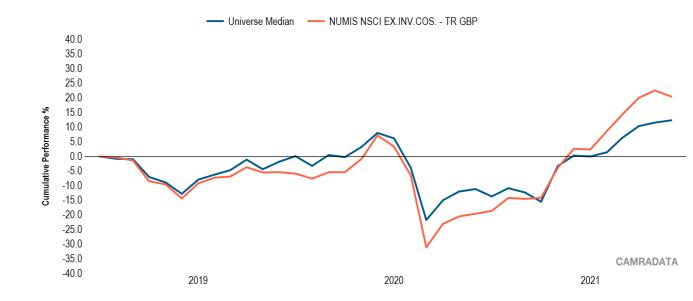


One Year Peer Group

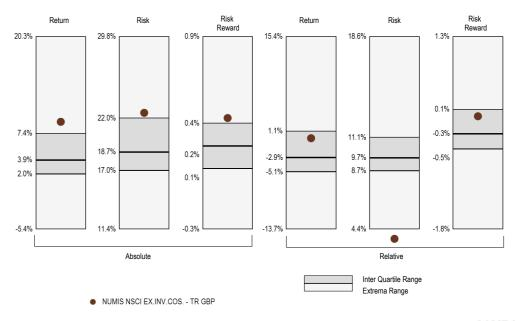


CAMRADATA

Three Year Cumulative Returns - Universe v Market

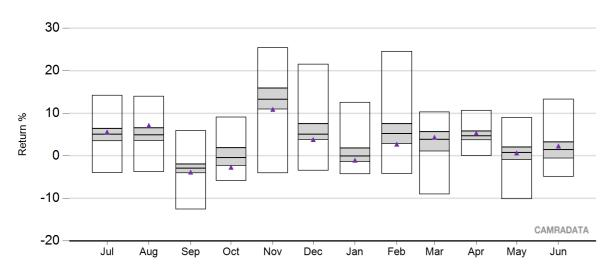


Three Year Peer Group

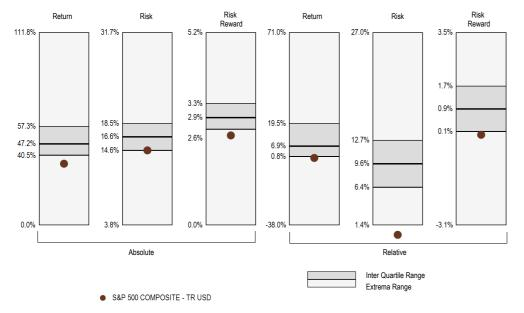


^{*} Number of products that have at least 12 months track record at 30 Jun 2021





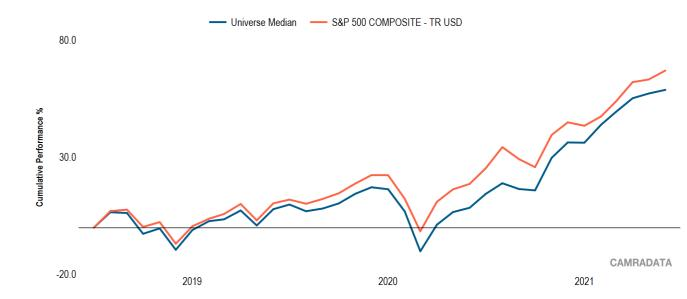
One Year Peer Group



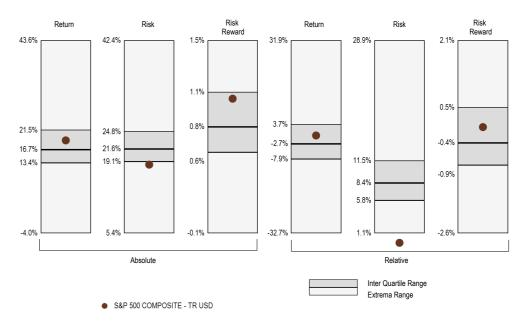
CAMRADATA

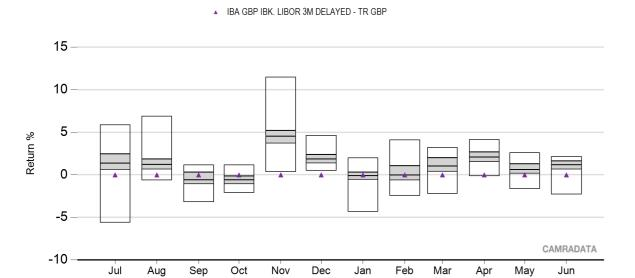
* Number of products that have at least 12 months track record at 30 Jun 2021

Three Year Cumulative Returns - Universe v Market

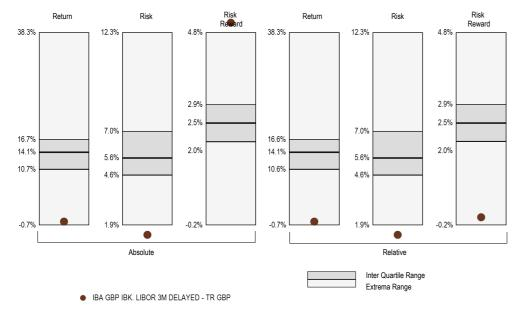


Three Year Peer Group





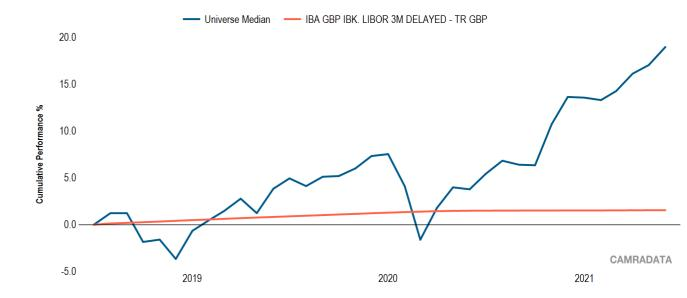
One Year Peer Group



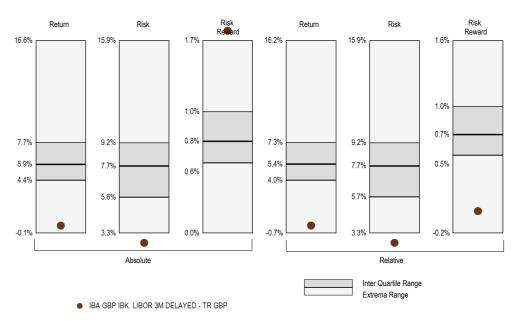
CAMRADATA

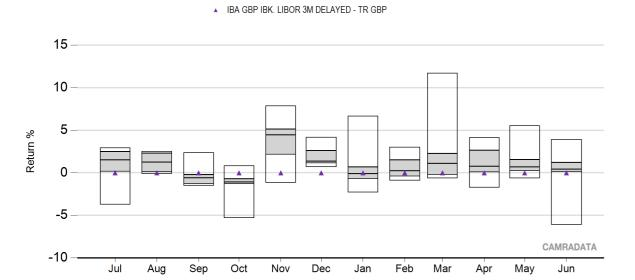
* Number of products that have at least 12 months track record at 30 Jun 2021

Three Year Cumulative Returns - Universe v Market

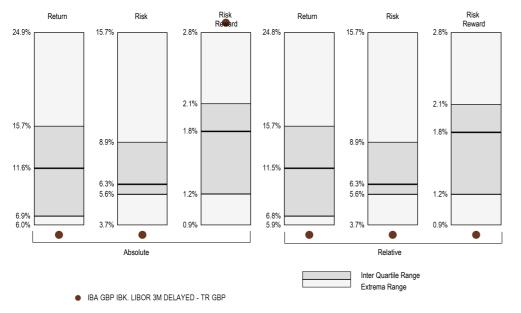


Three Year Peer Group



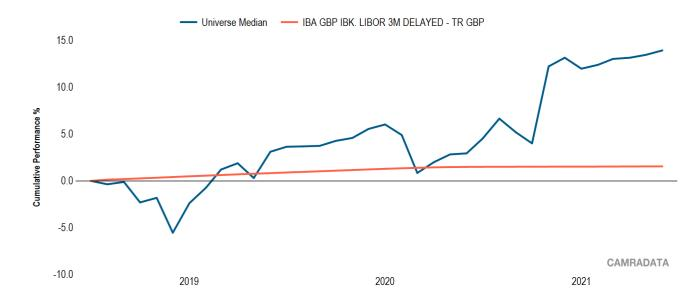


One Year Peer Group

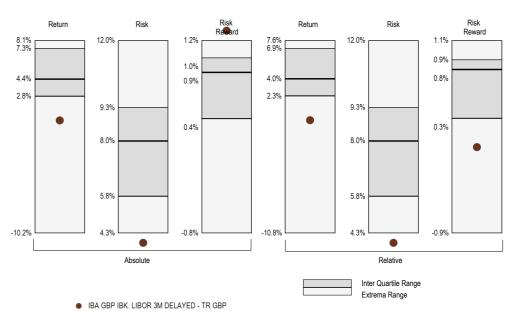


CAMRADATA

Three Year Cumulative Returns - Universe v Market



Three Year Peer Group



^{*} Number of products that have at least 12 months track record at 30 Jun 2021

Important Notice

This document is produced by CAMRADATA Analytical ServicesLtd ('CAMRADATA'), a company registered in England & Wales with registration number 06651543. CAMRADATA is neither authorised nor regulated by the Financial Conduct Authority in the United Kingdom nor the Securities and Exchange Commission in the United States of America.

This document is not intended to constitute an invitation or an inducement to engage in any investment activity. It is not intended to constitute investment advice and should not be relied upon as such. It is not intended and none of CAMRADATA, its holding companies or any of its or their associates ('CAMRADATA Group') shall have any liability whatsoever for (a) investment advice; (b) a recommendation to enter into any transaction or strategy; (c) advice that a transaction or strategy is suitable or appropriate; (d) the primary basis for any investment decision; (e) a representation, warranty, guarantee with respect to the legal, accounting, tax or other implications of any transaction or strategy; or (f) to cause the CAMRADATA Group to be an advisor or fiduciary of any recipient of this report or other third party.

The content and graphical illustrations contained in this document are provided for information purposes and should not be relied upon to form any investment decisions or to predict future performance. CAMRADATA recommends that recipients seek appropriate professional advice before making any investment decision. Although the information expressed is provided in good faith, the CAMRADATA Group does not represent, warrant or guarantee that such information is accurate, complete or appropriate for your purposes and none of them shall be responsible for or have any liability to you for losses or damages (whether consequential, incidental or otherwise) arising in any way for errors or omissions in, or the use of or reliance upon the information contained in this document. To the greatest extent permitted by law, we exclude all conditions and warranties that might otherwise be implied by law with respect to the document, whether by operation of law, statute or otherwise, including as to their accuracy, completenessorfitness for purpose.

CAMRADATA Analytical Services and its logo are proprietary trademarks of CAMRADATA and are registered in the United Kingdom.

Unauthorised copying of this document is prohibited.

© Copyright CAMRADATA Analytical Services Aug 2021

